
Toneohm 950 Multilayer Shorts Locator



Multilayer shorts location made simple on assembled PCBs

Ideal for production and service

Pinpoints virtually all types of PCB short

Handles all PCB fabrication technologies



polarinstruments.com

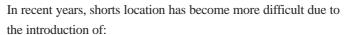
Multilayer shorts location made simple

Manufacturers and assemblers of electronic printed circuit boards are constantly striving to:

- INCREASE PRODUCTION THROUGHPUT
- MINIMIZE REJECTS AND SCRAP
- REDUCE REWORK TIME AND COST
- Maintain and improve quality

A significant percentage of electronics manufacturing and in-service defects are caused by PCB short-circuits or faulty devices loading the circuit. Automatic test equipment or conventional fault location fault detection techniques can be used to diagnose the presence of shorts, but not their physical location.

The Toneohm 950 represents the definitive solution to all these problems. Employing Polar's innovative Vectored Plane Stimulus techniques (VPS), the instrument provides fast and accurate guidance to the origin of PCB shorts. From an operators point of view, nothing could be easier to use - you just follow the arrows on the instrument's front panel which navigate you to the location of the fault!!.



- Multilayer boards
- Bus-structured circuits
- Densely-packed components, including surface-mount
- FINE-LINE TRACKS
- POWER AND GROUND PLANES








Polar Toneohms are ideal tools for the electronics production environment.

Able to quickly and accurately locate shorts on both bare and loaded PCBs, they provide a very cost-effective means of minimizing repair-time and rework of faulty PCBs that have been identified by pass/fail testing on an ATE system





Why do you need the Toneohm 950?

PCBs are becoming more complex and valuable in terms of both cost and the requirements for 100% yield in the production process. Witness the very rapid growth in multilayer fabrication techniques, surface-mount technology and just-in-time manufacturing. You simply cannot afford to spend excessive time locating faults such as short-circuits, since this adds cost and reduces quality. Scrapping the board results in even higher costs and unacceptable shortfalls in production yield.

Since a significant percentage of process faults are caused by shorts - you need help in locating these with minimum of rework. The introduction of power and ground planes on multilayer boards has further compounded the problem. PCBs employing maximum copper outer layers for EMC screening are an extreme case in point, making it virtually impossible to locate shorts with conventional fault-finding tools.

How is the Toneohm 950 used?

The Toneohm 950 can be used by a non-technical operator, and provides a non-destructive means of tracing short-circuits to their point of origin.

The instrument offers four operating modes, which cover virtually all categories of hard and soft PCB shorts, including etch problems, solder bridges, stuck bus lines and faulty decoupling capacitors.

Field service

By combining milliohm and microvolt measurement capabilities with sensitive, non-contact, current-tracing facilities, Toneohms are able to locate virtually all types of PCB shorts that occur during in-service use. These include low resistance faults (soft shorts) caused by failing decoupling capacitors and ' stuck-at' logic devices, which often pose considerable problems for field service.



In addition to high-sensitivity Track Resistance and Track voltage modes, Toneohm 950s provide a completely non-invasive means of measuring PCB track current - without requiring you to break or cut the circuit. Employing a non - contact current-sensing probe, the Track Current mode facilitates easy location of Vcc-to-ground shorts, and of faults in bus-structured boards such as backplanes and memory banks. A backlit liquid crystal display provides clear indication of relative measurement values, and an audio tone enables you to walk the probes along the shorted tracks without even looking at the instrument - the highest tone will indicate the short.

Plane to Plane Shorts

The 950 has a powerful feature that allows you to locate the position of a short between two planes (eg GND and Vcc). You attach four stimulus leads to the PCB and use the four arrows on the front of the 950 to guide you where to place a probe on the PCB. After three or four movements of the probe, you are likely

to be within a few millimetres of the short and all the arrow LEDs will illuminate. The majority of plane to plane shorts are caused by problems on the outer layers (eg a shorting chip capacitor) and you can use the 950 to quickly identify the location and cause of the fault.



By introducing Polar Toneohms into our production process, we are able to achieve maximum throughput of quality-approved boards in our repair facility.

This has proved to be a sound economic investment for Motorola.

Barry Hayes,

Production Manager, Motorola, UK

Its ease of operation makes Polar Toneohm 950 a viable and economical way of curing ground-plane shorts

Cyril Cooper,

Test Specialist, Design to Distribution Ltd.



HEAD OFFICE

Polar Instruments Ltd.

Garenne Park Guernsey UK. GY2 4AF

Tel: +44 1481 253081 Fax: +44 1481 252476 mail@polarinstruments.com

Polar Instruments UK Ltd.

20A Picton House Hussar Court Waterlooville Hampshire England PO7 7SQ Tel: +44 2392 269113 Fax: +44 2392 269114 mail@polarinstruments.com

Polar Instruments Inc

320E. Bellevue Avenue San Mateo CA 94401, USA

Tel: (800) 328 0817 Fax: (650) 344 7964

mail@polarinstruments.com

Polar Instruments (Singapore) Ltd

The Fleming Unit #59D Singapore Science Park 1 Singapore 118243 Tel: +65 873 7470

Fax: +65 873 7470

mail@polarinstruments.com

© Polar Instruments 2000.
Polar Instruments pursues a policy of continuous improvement. The specifications in this document may therefore be changed without notice.

All trademarks recognised.

Toneohm 950 System Specification

Track resistance

Ranges Ω , $200m\Omega$, 2Ω , 200Ω , $20k\Omega$ Accuracy $\pm 4\%$ in $200m\Omega$ $\pm 5\%$ in $20k\Omega$

 Ω range High sensitivity uncalibrated, approximately $40 \text{m}\Omega$ full scale

Probe voltage 60mV maximum

Probe protection ±30V

Indication Tone and meter on all ranges

Track Current

Ranges 200mA, 2A, Trace Accuracy 200mA, 2A, ±15%

Trace Reading proportional to current when UNCALIBRATED illuminates

Reading proportional to detected magnetic field strength

Probe voltage 600mV maximum in 200mA, 2A

Probe protection ±30V

Indication Tone and meter on all ranges

Track voltage

 $\begin{array}{ll} Ranges & 2mV, \, 20mV, \, 20V \\ Accuracy & \pm 4\% \, \pm 15 \mu V \end{array}$

Input resistance 120Ω in 2mV, 20mV $1M\Omega$ in 20V

Probe protection ±30V

Indication Tone and meter on all ranges

Plane shorts

Indication Tone, digital display and LED fault direction arrows
Sensitivity Adjustable to compensate for differing plane resistance

Drive source

Output voltage 0 to 550mV, adjustable

AC in TRACE, DC in all other modes. Protected to ±30V

Plane stimulus

Output voltage 550mV maximum

Power req: 230V±10% or 115V±10% @ 50/60Hz, 25VA

Accessories	Description	Part Number
(standard)	Needle probes	ACC152
	Current trace/drive source probe	ACC114
	Plane probe	ACC113
	Plane stimulus leads	ACC134
	Lightweight headphones	EPM115
	Operator manual	MAN129
(optional)	Graphical repair software	GRS25
	Service manual	MAN130
	Bare board stimulus leads	ACC231

Approvals Conforms to applicable European Directives and is CE marked

Polar Instruments Ltd is certified to ISO 9001

Bare Boards

If you have shorts on bare PCBs, ask for details of the Toneohm 970

polarinstruments.com